


HS ALLEGRA 90 For efficient working



Tradition and innovation – Since 1858 visionary thinking and a fascination with technology have guided us to develop innovative products of outstanding reliability: Anticipating trends to improve quality of life.



Enjoy Microsurgery



OUR HIGHLIGHTS:


HS ALLEGRA 90 is optimized for surgical procedures in day clinics, surgical centers, and hospitals, where speed and flexibility are decisive factors. It is mainly recommended to be used for ophthalmic surgery and small ENT procedures and examinations.

The apochromatic optics provides sharp and contrasty images at any magnification. The large stereo base of 25 mm results in an exceptional depth perception.

Factory-preadjusted mechanical brakes provide extremely high movability of the microscope and safe stability in the working position. HS ALLEGRA 90 contains a 5 step magnification changer.

An X-Y coupling is helpful for horizontal tracking during ophthalmic surgery and is a focusing aid for ENT procedures. It is optionally available. HS ALLEGRA 90 is equipped with a 200 mm front lens, but objective lenses of 175 mm to 400 mm focal lengths may be chosen.







HS ALLEGRA 90 with 60° eyepiece head



Optics, light & accessories

For ophthalmic procedures a 60° eyepiece head allows a stressfree and ergonomic working position of the surgeon. An integrated red reflex enhancer provides ideal recognition of the capsula in cataract surgery.

By removing the 60° adapter from the eyepiece head, you will have a 0° eyepiece head, required for ENT procedures. This 0° eyepiece head and the microscope inclination angles of -8° to $+100^{\circ}$ allow optimal illumination and recognition of deep cavities and small canals in the ear.

For higher flexibility HS ALLEGRA 90 is also available with a 160° inclinable eyepiece head. This can be equipped with a special ocular, the TOCULAR, for intraoperative alignment of toric IOLs. A keratoscope for axis determination of astigmatism as well as the non-contact wide-angle ophthalmoscope EIBOS 2, also HAAG-STREIT SURGICAL products, are easily adaptable.

For coobservation HAAG-STREIT SURGICAL offers a stereoscopic observer scope. Furthermore, the high-resolution monitor M.DIS can be mounted to the microscope arm. The balance of the microscope will not be affected by moving the monitor during operation. M.DIS, equipped with a touch screen, allows viewing and controlling of video recordings and snapshots during the operation.

Optionally, integrated or externally mounted video cameras, like HAAG-STREIT SURGICAL'S C.MOR HD, are available.

INTRAOPERATIVE LIGHT MANAGEMENT

HS ALLEGRA 90 contains a filter disk for daylight, softlight, UV protection (yellow filter), blue light (excitation of fluorescence), and green light (better recognition of blood vessels). In addition, two spot diaphragms are integrated against glare.





Turning knob for the filter disk

Imaging

C.MOR HD

C.MOR HD is a full HD color video camera designed for the HAAG-STREIT SURGICAL microscope. Its ultra-compact camera head houses a 1/3" CMOS sensor that meets very high standards. With a resolution of 900 TV lines and an S/N ratio of 500 dB images are crisp and sharp. Different user settings allow for individual adjustments.

C.MON HD


With its flat design and the size of 21.5" the brilliant HD monitor C.MON HD can easily be attached to the microscope's floor stand. Its touch function can be operated even with medical gloves. Due to the planar screen and glass surface it can be disinfected easily. For the safety of the system C.MON HD is fully approved for medical use.

HS MIOS

MIOS stands for **M**icroscope Imaging and **O**peration **S**ystem. Its prime functions are recording of operation scenes, capturing and recording of snapshots, together with proper identification of patients' and hospital data. Images and video streams can be stored on DVD-R/-RW, HDD, USB flash drive, and external USB hard disk drive or transmitted to the hospital PACS via DICOM.













HS ALLEGRA 90 on floor stand FS 2-11 / FS 2-15





HS ALLEGRA 90 on floor stand FS 1-12

Members of HAAG-STREIT Group

HAAG-STREIT Holding AG www.haag-streit-holding.com

HAAG-STREIT AG www.haag-streit.com

SPECTROS AG www.spectros.ch

HAAG-STREIT Medtech AG www.haag-streit-medtech.com

HAAG-STREIT France EURL www.haag-streit.fr

HAAG-STREIT Far East www.haag-streit-fareast.com

HAAG-STREIT Surgical GmbH www.haag-streit-surgical.com

MÖLLER-WEDEL GmbH & Co KG www.moeller-wedel.com

MÖLLER-WEDEL Optical GmbH www.moeller-wedel-optical.com HAAG-STREIT Deutschland GmbH www.haag-streit.de

IPRO GmbH www.ipro.com

CLEMENT CLARKE Ltd. www.clement-clarke.com

HAAG-STREIT UK www.haag-streit-uk.com

John Weiss Ltd. www.johnweiss.com

HAAG-STREIT USA www.haag-streit-usa.com

Reliance Medical Inc. www.haag-streit-usa.com

Asetronics AG www.asetronics.ch

ComLab AG www.comlab.ch

HAAG-STREIT SURGICAL distributes products manufactured by MÖLLER-WEDEL through dedicated representatives as well as national sister companies globally.

While all certifications are ongoing for HAAG-STREIT-SURGICAL, MÖLLER-WEDEL maintains a Quality Management System for Medical Products in accordance with ISO 13485. MÖLLER-WEDEL not only develops innovative products but also produces them in an environmentally friendly manner. Compliance with an Environmental Management System according to ISO 14001 is the guideline. Both, the Quality Management System and the Environmental Management System are certified by TÜV.

HAAG-STREIT SURGICAL GmbH

Rosengarten 10 D-22880 Wedel, Germany Telephone +49-4103-709 04 Fax +49-4103-709 355 info@haag-streit-surgical.com www.haag-streit-surgical.com



All products are conform to the EC guidelines and are thus CE labeled.